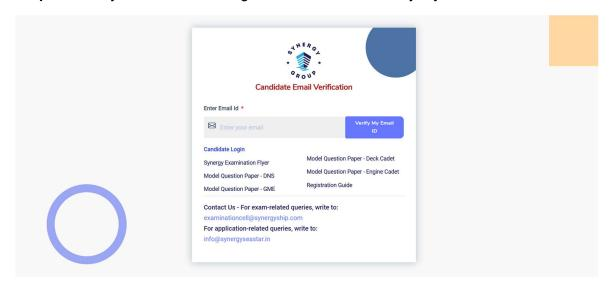
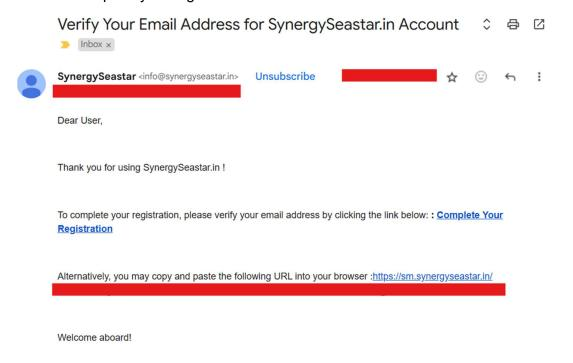
SYNERGY ENTRANCE EXAM REGISTRATION GUIDE 2025 Step by Step Procedures

Step 1: Go to Synergy Official website https://sm.synergyseastar.in for exam registration. It will navigate you to the Candidate Email Verification page. Read the 'Synergy Examination Flyer' and 'Registration Guide' to follow the registration procedure.

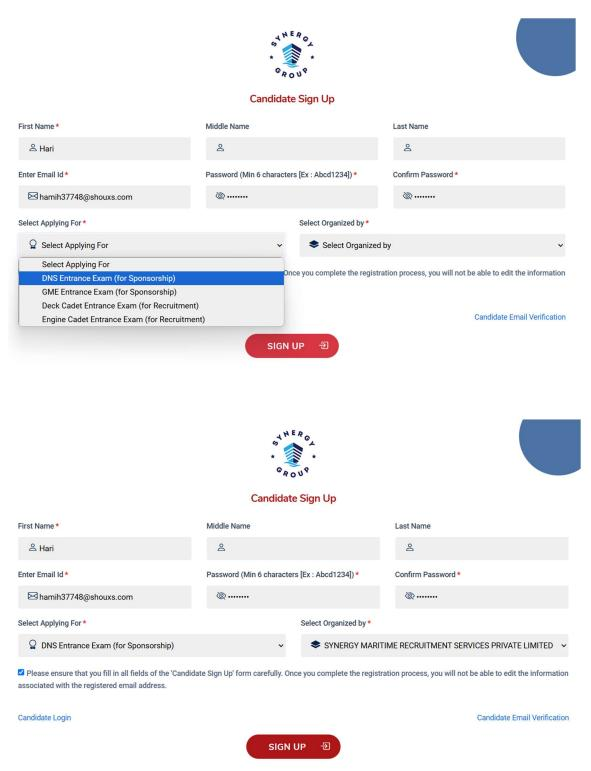
Step 2: Enter your email id in the given field and click 'Verify My Email ID' button.



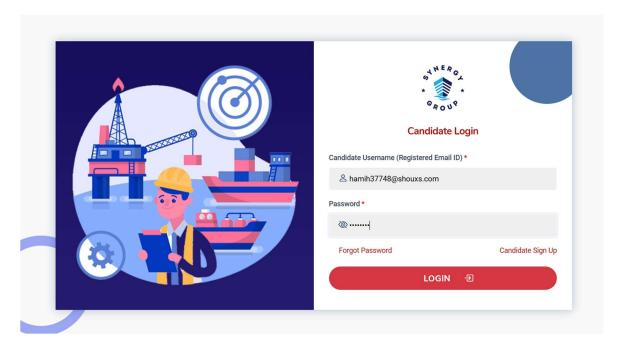
Step 3: You will receive a verification email. Click the link given in the verification email to complete your registration.



Step 4: Fill the 'Candidate Sign Up' form and click 'SIGN UP' button. Select the exam you are applying for in the 'Select Applying For' field. Make sure to carefully choose the correct exam because you won't be able to edit this later for your registered email.



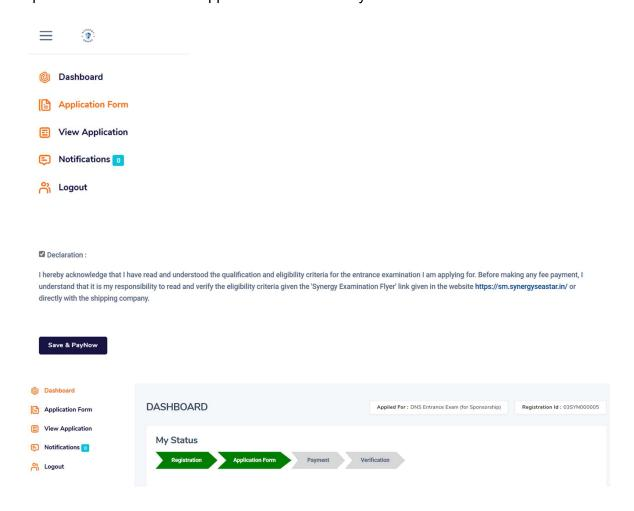
Step 5: After Sign Up, you may login with your username and password.



Step 6: Upon successful login, candidates will land on the Dashboard page with autogenerated Registration Id. You must read the full Dashboard page instructions before filling the application form.



Step 7: Click 'Application Form' tab on the left menu and fill the personal & qualification details in the application form carefully.



Step 8: Click on 'View Application' on the left pane to check all the details you have entered. If anything needs to be changed, go back to 'Application Form' to make the necessary edits. Once you are satisfied with the form, proceed to make the payment. After the payment is completed, you will not be able to make further changes to the application.



Step 9: Upon successful payment, candidates will be able to download their payment slip by clicking 'Application Form Pay Slip'.



Step 10: Upon successful registration, you will receive a confirmation email. Once your application is verified and approved by the Synergy Examination Cell, you will receive an exam schedule link. Exams are on-demand, meaning you can schedule your exam within a given date range based on availability. You can select a time slot and exam center nearest to you. Exams can only be scheduled once and no changes will be allowed after scheduling.

Note:

- In case of any query related to registration, please write to info@synergyseastar.in
- In case of any query related to eligibility and examination, please write to examinationcell@synergyship.com